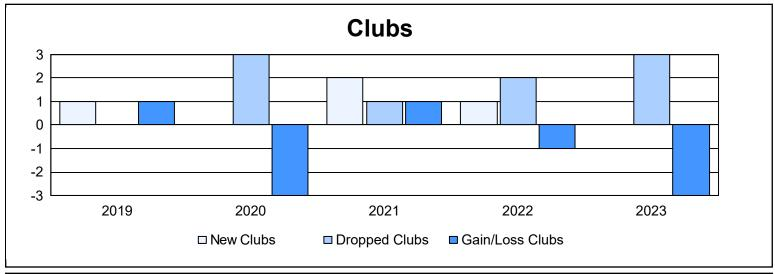
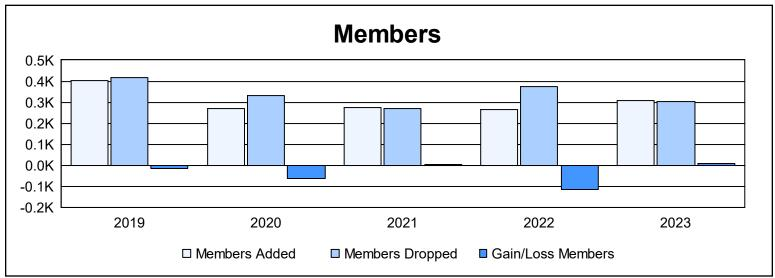
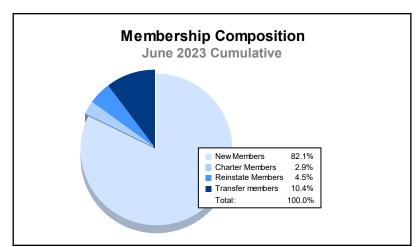
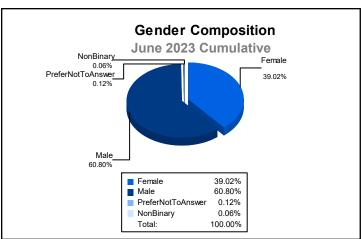
District 2 S3 As of June 2023 Cumulative

Year	New Clubs	Dropped Clubs	Gain/ Loss Clubs	New Members	Charter Members	Reinstate Members	Transfer Members	Total Member Added	Total Members Dropped	Gain/ Loss Members
2018-2019	1	0	1	343	26	17	17	403	417	-14
2019-2020	0	3	-3	216	4	15	33	268	333	-65
2020-2021	2	1	1	179	65	21	9	274	270	4
2021-2022	1	2	-1	211	30	9	13	263	376	-113
2022-2023	0	3	-3	253	9	14	32	308	301	7
Average	1	2	-1	240	27	15	21	303	339	-36









MBR0065 Page 2 of 2 8/7/2023 3:46:15PM